

Mediterranean Journal of Chemistry 2017, 6(4), 108-116

Inhibition of aluminum corrosion in 0.1 M Na₂CO₃ by *Ricinus communis* oil

Imane Hamdou, Mohamed Essahli and Abdeslam Lamiri

University Hassan 1, Laboratory of applied chemistry and environment, faculty of science and technology, Settat-Morocco

Abstract: The study was carried out using potentiodynamic polarization and electrochemical impedance spectroscopy (EIS) technique. The inhibition efficiency was found around 87 % with 1600 ppm of inhibitor. The efficiency was accentuated with the increase of the concentration while it decreased with the rise of the temperature. Analysis of the polarization curves revealed that the Ricinus communis oil is considered as a mixed inhibitor. The Influence of the temperature was also studied, the values of the activation energy showed that the inhibition occurred by physisorption.

Keywords: Aluminum; corrosion; inhibition; Na₂CO₃; Ricinus communis oil

Introduction

Aluminum is currently the focus of many scientific researches in view of its extensive industrial uses, especially in the food industry, which uses Na₂CO₃ as a food additive (E500i). The solubility of aluminum oxide film formed on its surface increases beyond the limits of a pH range from 4 to 9 ¹. The inhibition of materials corrosion by non-toxic organic inhibitors and heavy metal free is an encouraging solution that can effectively replace the use of chemical inhibitors ²⁻⁴. The mechanism action of organic inhibitors is explained by physical and / or chemical adsorption on the metal surface ^{3, 5-7}. This inhibitive action depends on the physicochemical properties of the inhibitor atoms such as the functional group and the aromaticity as well as the presence of the heteroatoms ⁸⁻¹⁰, without forgetting the nature of the surface, the temperature and the pressure of the reaction 11.

In light of the good anticorrosive performance of green inhibitors several plant extracts have been used to protect aluminum and these alloys against corrosion in various aggressive media, S.A.Umoren et al ¹² used *Raphia hookeri* gum to inhibit The aluminum corrosion in 2M HCl, they found that the addition of 0.5 g / l ensures an efficiency of 56.3% at 30 ° C, E.E. Oguzie ¹³ found that *Sansevieria trifasciata* leaf extract protects aluminum against corrosion in two aggressive media (2M HCl and 2M KOH), J. Alambek et al ¹⁴ studied the effect of the

Lavandula angustifolia extract on Al-3Mg in 3% NaCl, the polarization results show that this extract provides a good efficiency of 99% with a concentration of 20 ppm, G.O.Avwiri et al [15] tested Vernonia amygdalina extract on aluminum alloys in two two acidic mediums (0.1M HCl and 0.1M HNO₃), the extract of this plant gave good results in the medium 0.1 M HNO₃. S. Geetha et al ¹⁶ evaluated the inhibitory efficacy of Vitex Negundo leaf extract in 1M NaOH, based on the polarization results a concentration of 1.5g / 1 of the extract ensures an efficacy of 78% at 30 ° C.

The oil of *Ricinus communis* is well known for its benefits and uses in cosmetics, in this work we will concentrate on the evaluation of its ability to inhibit aluminum corrosion in 0.1M Na₂CO₃.

Experimental Section

Extraction of Ricinus communis oil:

The oil was obtained by the soxhlet method for 3 hours using hexane as a solvent. The oil samples were stored and protected from light. The analysis of the chemical composition was carried out by high performance liquid chromatography coupled with mass spectrometry.

Polarization and Impedance

The electrochemical tests were carried out in a three electrodes cell with a saturated calomel reference electrode and platinum electrode as an auxiliary. The working electrode was an aluminum disk with a surface area of 1 cm². The polarization tests were carried out in a potential range between -1600 mV and -1200 mV with a scanning speed of 0.5 mV / sec. The corrosion inhibiting efficiency was calculated by equation (1), where I'_{cor} and Icor represent respectively the current density with and without inhibitor.

$$E(\%) = \frac{I_{cor} - I'_{cor}}{I_{cor}} \times 100 \qquad (1)$$

The curves were realized by the device potentiostat / galvanostats PGZ100 associated with the software "Volta master 4". Impedance spectroscopy (EIS) measurements were carried out using the same electrochemical system. Frequencies between 100 KHz and 10 Hz were superimposed on the corrosion potential. The inhibitory efficiency by impedance method was obtained by formula (2),

where R_T and R_T' are respectively the charge transfer resistance of aluminum in 0.1 M Na₂CO₃ with and without the presence of the inhibitor.

$$E(\%) = \frac{R_{T} - R_{T}'}{R_{T}} \times 100$$
 (2)

Preparation of the solution

The corrosive environment was obtained by dissolving sodium bicarbonate in distilled water. Before each electrochemical test the solutions are prepared.

Results and Discussion

Analysis of *Ricinus communis* oil

Analysis of the composition of *Ricinus communis* oil in table 1 17 shows that the extract is very rich in fatty acid and especially in ricinoleic acid with a percentage of 75.03%.

Table 1. The constituents of *Ricinus communis* oil.

Compound Name	Retention time (min)	Percentage (%)
Palmitic acid	10.0	2.55
Stearic acid	12.5	2.68
Oleic acid	12.8	2.72
Linoleic acid	13.5	9.73
Ricinoleic acid	30.5	75.03

Figure 1. Chemical structure of Ricinoleic acid

Effect of concentration Polarization

Fig.2 shows the polarization curves with and without addition of the inhibitor. The electrochemical parameters grouped in Table 2 are obtained by extrapolating the linear parts of the anodic and cathodic polarization curves.

The analysis of Table 2 shows that the current intensity decreases from 171.16 μA / cm 2 to 20.24 μA / cm² in the presence of the inhibitor, which means that the corrosion inhibition of aluminum in Na₂CO₃ is carried out by an adsorption mechanism ¹⁸. The anodic and cathodic slopes of Tafel have greatly decreased with the gradual addition of the inhibitor, this reduction refers to the mixed type of Ricinus communis oil 19. The polarization curves in the presence and absence of the inhibitor have the same shape, indicating that the mechanisms of the anodic and cathodic reactions do not change. This extract ensures an efficiency of 86, 83 % with a concentration of 1600 ppm. Ricinus communis oil also gave good results for other metals such as copper in nitric acid ¹⁷ with a 99% efficiency for a concentration of 250 ppm, besides the leaves extract of Ricinus communis ensures a good protection of the mild steel in NaCl ²⁰ with an efficacy of 84% for the addition of 300 ppm.

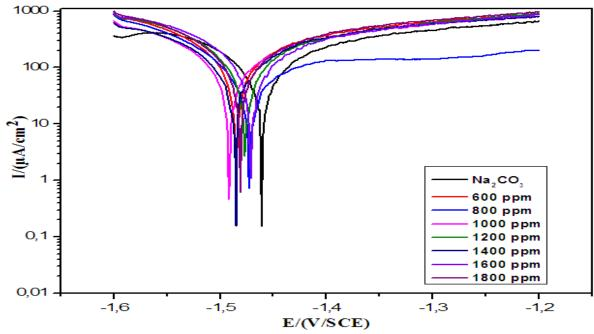


Figure 2. Polarization curves of aluminum in 0.1 M Na₂CO₃ with and without inhibitor at 25 ± 0.1 ° C.

Table 2. Electrochemical parameters of aluminum in 0.1 M Na₂CO₃ with and without addition of *Ricinus communis* oil at different concentrations.

Cinh (ppm)	Ecor (mV/SCE)	$I_{cor}(\mu A/cm^2)$	$\beta_a (mV)$	$\beta_{c} (mV)$	E (%)
Blank	-1462	171.16	353.8	-248.6	
600	-1487	72.30	87.1	-67.4	57.75
800	-1474	58.31	190.6	-83.9	65.93
1000	-1493	46.09	66.6	-53.8	73.07
1200	-1477	30.55	35.9	-33.1	82.14
1400	-1488	26.40	38.3	-33.3	84.57
1600	-1472	22.52	27.6	-23.3	86.83
1800	-1483	20.24	21.4	-19.9	88.17

Electrochemical impedance spectroscopy

The Nyquist diagrams of aluminum in $0.1\ M$ Na_2CO_3 without and with the addition of the inhibitor at different concentrations are given in Fig. 3. The electrochemical impedance parameters are grouped in Table 3.

Most spectra have the same shape (Fig.3) with only one loop, indicating that geometric blocking is the inhibition mode of the oil ²¹. From Table 3 the R_T values increase from 45.51 ohm.cm² to 203.7

ohm.cm² with the gradual addition of the inhibitor while C_{d1} decreases this is due to a decrease in the local dielectric constant and / or an increase in the thickness of the electric double layer 22 due to the formation of a protective layer on the aluminum surface 23 . In the equivalent electrical circuit given in Fig. 4, with R_1 is the resistance of the electrolyte, R_2 is the charge transfer resistor, R_3 is the resistance of passivation layer, Q_1 double layer capacity and Q_2 Passivation layer capacity.

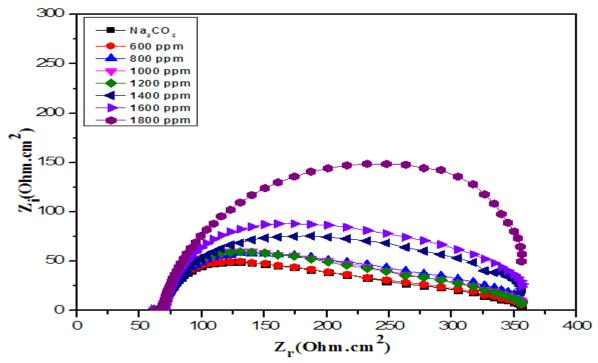


Figure 3. Nyquist curves of aluminum in Na₂CO₃ with and without addition of the inhibitor at 25 \pm 0.1 $^{\circ}$ C.

Table 3. Electrochemical parameters of the impedance diagram of aluminum in $0.1\ M\ Na_2CO_3$ with and without addition of inhibitor.

Cinh (ppm)	R _T (ohm.cm ²)	C _{dl} (µF/cm ²)	E(%)
Blank	46.51	21.62	
600	113.7	20.49	59.09
800	133.6	18.73	65.18
1000	134.2	18	65.34
1200	139.6	17.63	66.68
1400	173.9	17.49	73.25
1600	203.7	16.66	77.16

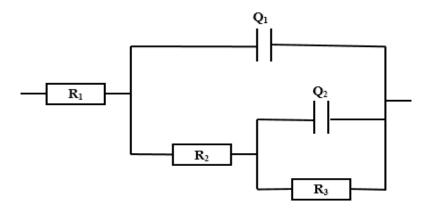


Figure 4. Equivalent circuit model for electrochemical impedance measurements.

Effect of temperature

Polarization

The polarization curves at different temperatures with and without the addition of the inhibitor are

given in Figs. 5 and 6. Table 4 shows the temperature effect on the electrochemical parameters taken from the polarization curves with and without addition of 1600 ppm of *Ricinus communis* oil.

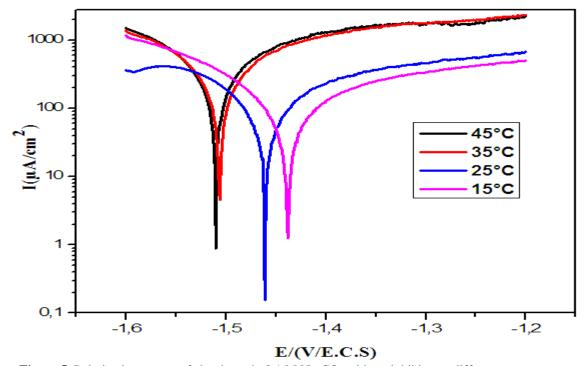


Figure 5. Polarization curves of aluminum in 0.1 M Na₂CO₃ without inhibitor at different temperatures.

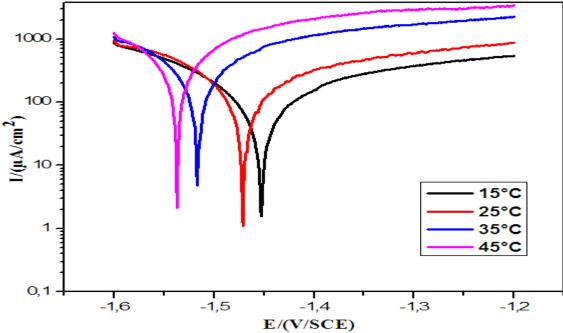


Figure 6. Polarization curves of aluminum in 0.1 M Na₂CO₃ with the presence of 1600 ppm of the inhibitor at different temperatures.

The results of Table 4 show that as the temperature increases the intensity of current increases with and without addition of 1600 ppm of inhibitor and consequently the inhibition efficiency

decreases, this is explained by the physical adsorption of *Ricinus communis* oil molecules on the surface of aluminum ²⁴.

Table 4: Electrochemical parameters of aluminum in a 0.1 M Na₂CO₃ solution with and without 1600 ppm of the inhibitor at different temperatures.

C _{inh} (ppm)	T(K)	I _{cor} (μA/cm ²)	E_{cor} (mV/SCE)	E (%)
	288	103.32	-1439	
	298	171.16	-1462	
Blank	308	197.93	-1509	
	318	258.03	-1536	
	288	12.03	-1455	88.34
1600 ppm	298	22.52	-1472	86.83
	308	62.44	-1518	68.44
	318	84.73	-1538	67.15

Electrochemical impedance spectroscopy

The impedance curves obtained at different temperatures with and without the addition of the inhibitor are given respectively in Figs. 7 and 8. The

electrochemical impedance parameters are listed in Table 5.

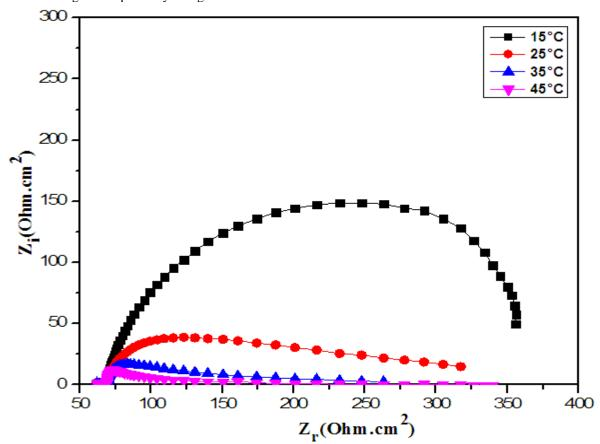


Figure 7. Nyquist curves of aluminum in 0.1 M Na₂CO₃ without inhibitor at different temperatures.

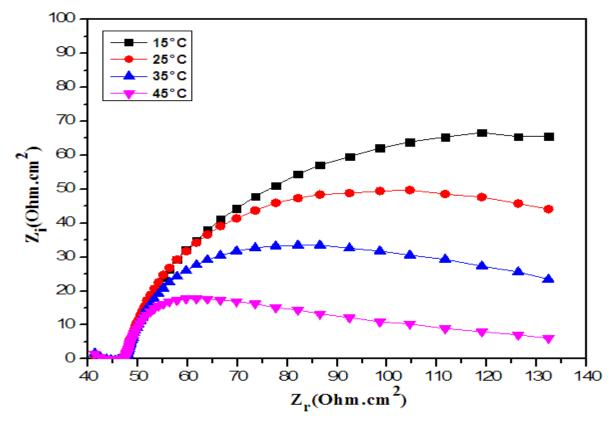


Figure 8. Nyquist curves of aluminum in 0.1 M Na₂CO₃ with 1600 ppm of the inhibitor at different temperatures.

From the inspection of Table 5, the values of the transfer resistance as well as the inhibition efficiency decreased with increasing temperature. These results of impedance correspond to those obtained by

polarization ensuring that the increase in temperature negatively influences the inhibition process by *Ricinus communis* oil.

Table 5. Electrochemical parameters of aluminum impedance diagram with and without inhibitor at different temperatures.

Cinh (ppm)	T(K)	R _T (ohm.cm ²)	E (%)
	288	55.67	
DI I	298	46.51	
Blank	308	39.72	
	318	22.3	
	288	353.8	84.26
1600 ppm	298	203.7	77.16
	308	153.9	74.19
	318	74.19	69.94

Determination of activation energy

The activation energy is calculated by equation (4), with K the corrosion rate, A Arrhenius factor and Ea the activation energy. Fig. 9 illustrates the Arrhenius lines in the presence and Absence of the inhibitor. The calculated values of activation energy

increase from 21.82 Kj/mol to 52.43 Kj/mol in the presence of the inhibitor, which means that the corrosion inhibition of aluminum in Na_2CO_3 is carried out by physical adsorption $^{24-27}$.

$$K = Ae^{-E_a/RT}$$
 (4)

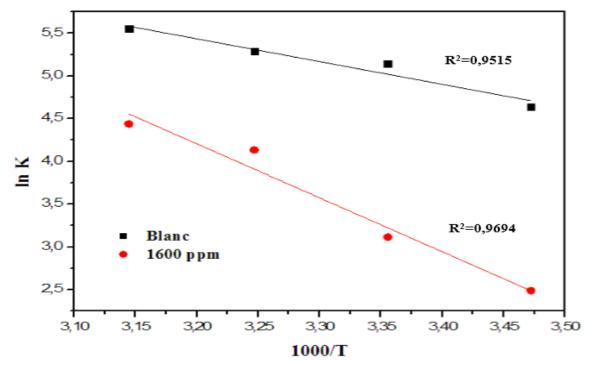


Figure 9. Arrhenius Curves of aluminum in 0.1 M Na₂CO₃ with and without inhibitor

Conclusion

Ricinus communis oil provides a good anticorrosive protection of aluminum in 0.1 M Na₂CO₃, this inhibition is achieved by physical adsorption of its molecules to the aluminum surface. This extract acts as a mixed inhibitor, its inhibitory power increases with the increase of the concentration whereas it decreases with the rise of the temperature.

References

- K. F. Khaled and M. M. Al-Qahtani, The inhibitive effect of some tetrazole derivatives towards Al corrosion in acid solution: Chemical, electrochemical and theoretical studies, Mater. Chem. Phys, 2009, 113, 150– 158.
- 2- X. Li and S. Deng, Inhibition effect of Dendrocalamus brandisii leaves extract on aluminum in HCl, H₃PO₄ solutions, Corros.Sci, **2012**, 65, 299–308.
- 3- S. M. A. Hosseini and A. Azimi, The inhibition of mild steel corrosion in acidic medium by 1-methyl-3-pyridin-2-yl-thiourea, Corros. Sci, **2009**, 51, 728–732.
- 4- C. M. Goulart, A. Esteves-Souza, C. A. Martinez-Huitle, C. J. F. Rodrigues, M. A. M. Maciel, and A. Echevarria, Experimental and theoretical evaluation of semicarbazones and thiosemicarbazones as organic corrosion inhibitors, Corros. Sci. 2013, 67, 281–291.
- 5- W. Li, Q. He, C. Pei, and B. Hou, Experimental and theoretical investigation of the adsorption

- behaviour of new triazole derivatives as inhibitors for mild steel corrosion in acid media, Electrochim. Acta, **2007**, 52, 6386–6394.
- 6- F. Bentiss, M. Lagrenee, M. Traisnel, and J. C. Hornez, The corrosion inhibition of mild steel in acidic media by a new triazole derivative, Corros. Sci, 1999, 41, 789–803.
- 7- A. M.Fekry and R. R. Mohamed, Acetyl thiourea chitosan as an eco-friendly inhibitor for mild steel in sulphuric acid medium, Electrochim. Acta, **2010**, 55, 1933–1939.
- 8- K. F. Khaled, The inhibition of benzimidazole derivatives on corrosion of iron in 1 M HCl solutions, Electrochim. Acta, **2003**, 48, 2493–2503.
- 9- K. F. Khaled, Experimental, density function theory calculations and molecular dynamics simulations to investigate the adsorption of some thiourea derivatives on iron surface in nitric acid solutions, Appl. Surf. Sci, **2010**, 256, 6753–6763.
- 10- M. Mehdipour, B. Ramezanzadeh, and S. Y. Arman, Electrochemical noise investigation of Aloe plant extract as green inhibitor on the corrosion of stainless steel in 1M H₂SO₄, J. Ind. Eng. Chem, 2015, 21, 318–327.
- 11- A. M. Abdel-Gaber, B. A. Abd-El-Nabey, I. M. Sidahmed, A. M. El-Zayady, and M. Saadawy, Inhibitive action of some plant extracts on the corrosion of steel in acidic media, Corros. Sci., **2006**, 48, 2765–2779.
- 12- S.A.Umoren, I.B.Obot, E.E.Ebenso, and N.O.Obi-egbedi, The Inhibition of aluminium corrosion in hydrochloric acid solution by

- exudate gum from Raphia hookeri, Desalination, **2009**, 247, 561–572.
- 13- E.E.Oguzie, Corrosion inhibition of aluminium in acidic and alkaline media by Sansevieria trifasciata extract, Corros. Sci., 2007, 49, 1527– 1539.
- 14- J. Halambek, K.Berkovic, and J.Vorkapic-Furac, The influence of Lavandula angustifolia L. oil on corrosion of Al-3Mg alloy, Corros. Sci., 2010, 52, , 3978–3983.
- 15- G. O. Avwiri and F.O.Igho, Inhibitive action of Vernonia amygdalina on the corrosion of aluminium alloys in acidic media, Mater. Lett., **2003**, 57, 3705–3711.
- 16- S. Geetha, S. Lakshmi, and K. Bharathi, Corrosion Inhibition of Aluminium in Alkaline Medium using Vitex Negundo Leaves Extract,Int. J. Adv. Sci. Tech. Res., 2013, 3, 258–268.
- 17- Sara Houbairi, Abdeslam Lamiri, Mohamed Essahli, Oil of Ricinus Communis as a Green Corrosion Inhibitor for Copper in 2 M Nitric Acid Solution, International Journal of Engineering Research & Technology (IJERT), 2014, 3, 698-707.
- M. N. El-Haddad, Chitosan as a green inhibitor for copper corrosion in acidic medium, Int. J. Biol. Macromol, 2013, 55,142–149.
- 19- R.Fuchs-Godec and G.Zerjav, Corrosion resistance of high-level-hydrophobic layers in combination with Vitamin E (α-tocopherol) as green inhibitor, Corros. Sci., 2015, 97,7–16.
- 20- R. A. L. Sathiyanathan, S. Maruthamuthu, M. Selvanayagam, S. Mohanan, and N. Palaniswamy, Corrosion inhibition of mild steel by ethanolic extracts of Ricinus communis leaves, Ind. J. Sci. Technol, 2005, 12, 356–360.

- 21- A. Khadraoui, A.Khelifa, K. Hachama, R.Mehdaoui, Thymus algeriensis extract as a new eco-friendly corrosion inhibitor for 2024 aluminium alloy in 1 M HCl medium, J. Mol. Liq, 2016, 214, 293-297.
- 22- M. Özcan, I. Dehri, and M. Erbil, Organic sulphur-containing compounds as corrosion inhibitors for mild steel in acidic media: Correlation between inhibition efficiency and chemical structure, Appl. Surf. Sci, 2004, 236, 155–164.
- 23- K. Boumhara, M. Tabyaoui, C. Jama, and F. Bentiss, Artemisia Mesatlantica essential oil as green inhibitor for carbon steel corrosion in 1M HCl solution: Electrochemical and XPS investigations, J. Ind. Eng. Chem, 2015, 29, 146–155.
- 24- M. A. Deyab, Egyptian licorice extract as a green corrosion inhibitor for copper in hydrochloric acid solution, J. Ind. Eng. Chem, **2015**, 22, 384–389.
- 25- O. K. Abiola and A. O. James, The effects of Aloe vera extract on corrosion and kinetics of corrosion process of zinc in HCl solution, Corros. Sci., 2010, 52, 661–664.
- 26- M. Lebrini, F. Robert, A. Lecante, and C. Roos, Corrosion inhibition of C38 steel in 1M hydrochloric acid medium by alkaloids extract from Oxandra asbeckii plant, Corros. Sci., 2011, 53, 687–695.
- 27- D. Özkir, K. Kayakirilmaz, E. Bayol, A. A. Gürten, and F. Kandemirli, The inhibition effect of Azure A on mild steel in 1M HCl. A complete study: Adsorption, temperature, duration and quantum chemical aspects, Corros. Sci., 2012, 56, 143–152.